

## **Exhibitor Service Center Online Ordering Instructions**


## cobbgalleria.com/exhibitors/online-ordering/

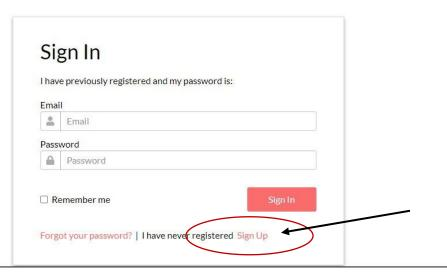
1. Choose your show from the Calendar of Events.



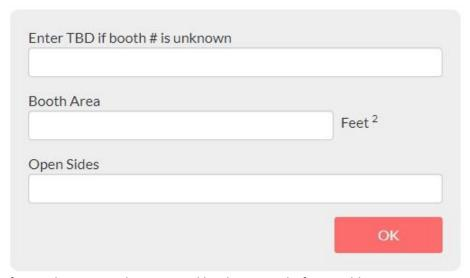
## Calendar of Events Name Date DAZ 1/2021 DEST PRANCHISE EXPO © Cobb Galleria Certire (CGC) Spring Atlanta Home Show © Cobb Galleria Certire (CGC) Co to Store Pranchise EXPO © Cobb Galleria Certire (CGC) Co to Store Design 2 Part Show © Cobb Galleria Certire (CGC)

2. Sign-in to your account. If this is your first time ordering, click "Sign Up" to create an account. Please make note of your login and password information.

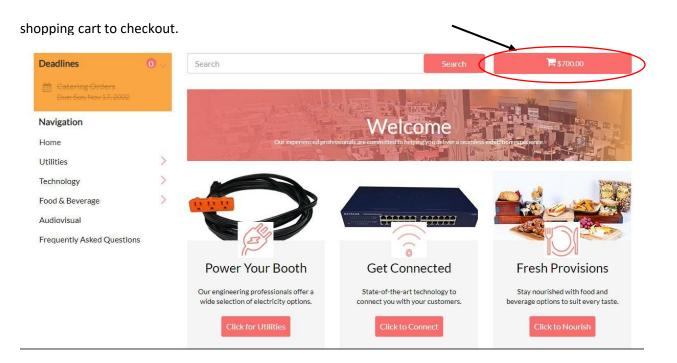




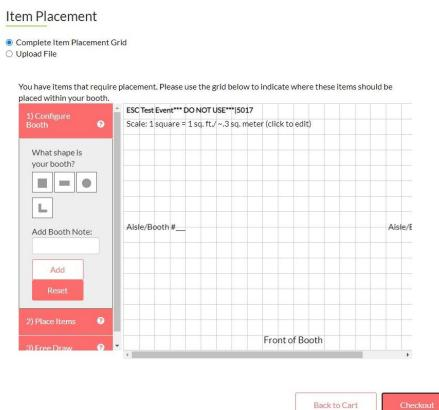
3. Enter your booth information. If you do not know your booth number or other information, leave it blank and click "OK."




4. Shop for products using the Amazon-like shopping platform. Add items to your cart. Click the

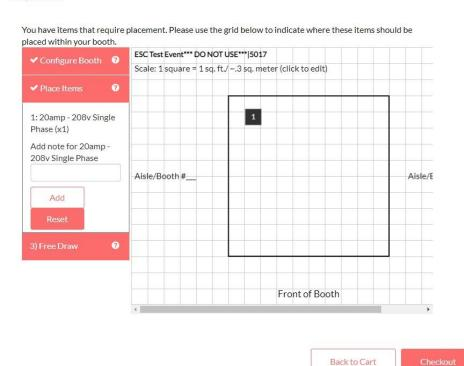


5. If you order items requiring booth placement, you will be able to draw them or upload a diagram on the Pre Checkout page.



## Item Placement





- 6. Proceed to checkout, and enter payment information. Once your order is placed, you will immediately receive a confirmation email that includes a copy of your receipt.
- 7. You can log in to this site and make modifications to your order up to 3 business days in advance of the show start.
- 8. If you have any questions or problems, please contact us at <a href="mailto:services@cobbgalleria.com">services@cobbgalleria.com</a> or 770-989-5016.