

Dear Exhibitor,

Thank you for exhibiting at the Cobb Galleria Centre. We offer an on-line ordering system for utility services and booth catering, so you can pre-order services and avoid service desk lines and save money.

The system is easy to use. Just create a username and password that is unique to you, and use this information to access the ordering system at the link below to order services.

https://cobbgalleria.boomerecommerce.com

If you have any questions or problems logging in, please contact us at services@cobbgalleria.com or 770-989-5051.

Thank you!

Nancy Stoeppelwerth Operations Assistant Cobb Galleria Centre Two Galleria Parkway Atlanta, GA 30339

Direct: 770-989-5016 Fax: 770-989-5222

services@cobbgalleria.com

Visit us on the web at www.cobbgalleria.com

Cobb Galleria Centre – Online Ordering

(The easy way to power your booth!)

Exhibitor Instructions

Cobb Galleria Centre offers online ordering for utility and booth catering services. Please follow the instructions below to place your order.

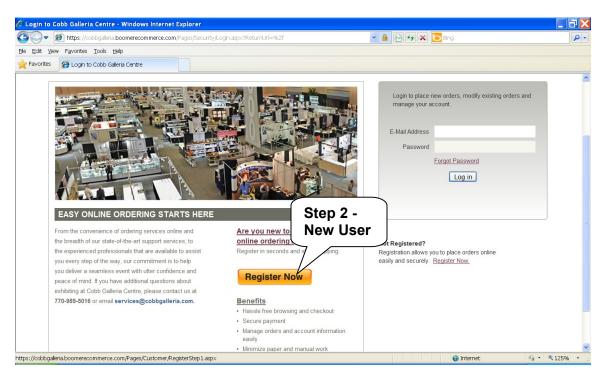
First Time User (Returning User- Log in, insert password, and proceed to Step 10)

Step 1. Log in

Please click the link below to create a user id and password. https://cobbgalleria.boomerecommerce.com

Step 2. Create User Account

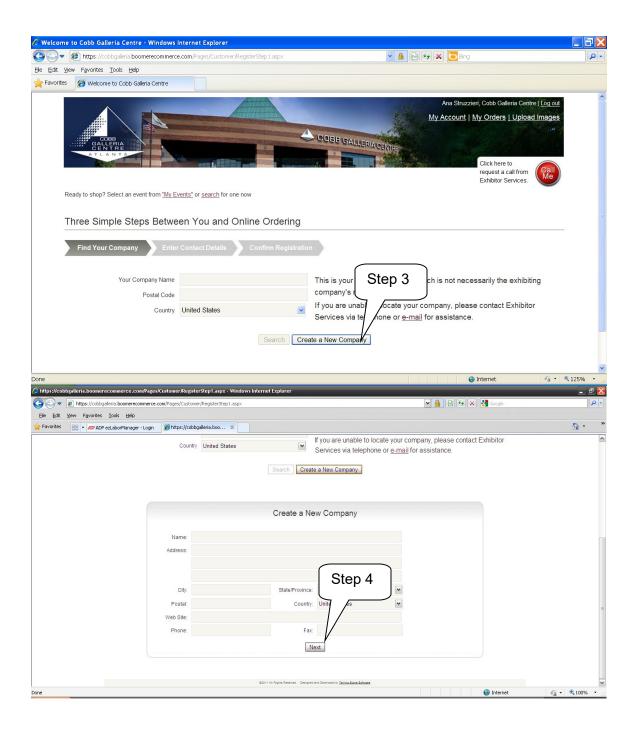
Click on Register Now



Step 3. Create New Company

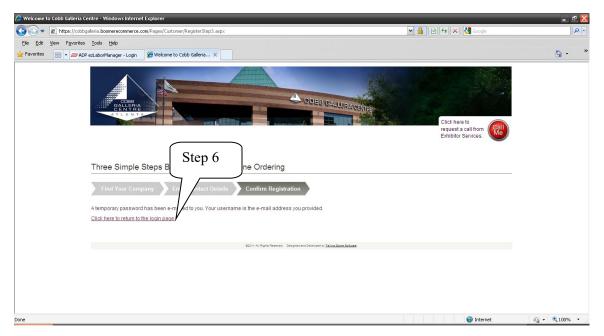
Click Create a New Company (Step 3) on the bottom of the screen. Then, scroll down to

input company information as depicted below. When complete, click (Step 4) and provide contact information on next screen.



Fill in all required fields and click Register .(Step 5)





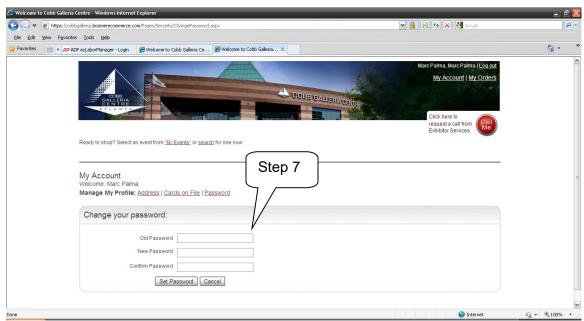
After completing registration, you will receive an email from "Engineering Services" containing a temporary password. Upon receiving temporary password in your email inbox, click the link noted in **Step 6** or the link in the email for https://cobbgalleria.boomerecommerce.com

Initial Login

Login in with temporary password

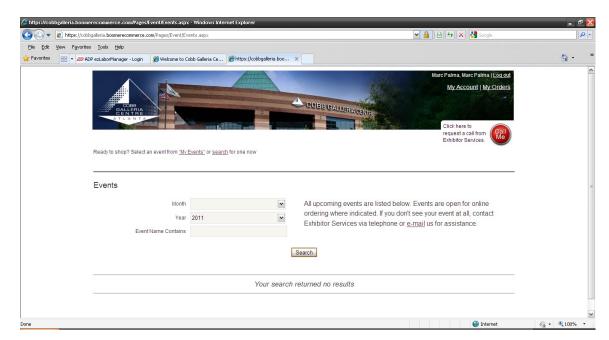
Step 7. Copy and Paste the temporary password you were emailed earlier in the "**Old Password**" field. Choose a new password and enter it in the following two fields. Next, click

Set password... proceed to Step 8

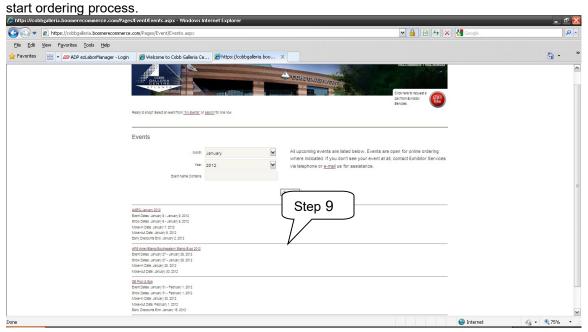


Step 8. Locate your Event

Locate your event within the page below. Search by "Month", "Year" or "Event Name Contains".

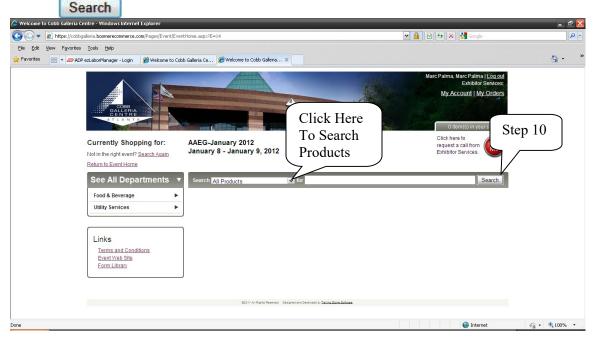


Step 9. Next, click Search and scroll down to view upcoming events. Click on event name to



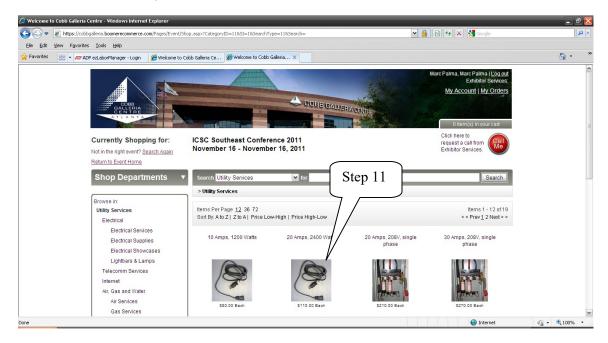
Step 10. Search Products

Click scroll down menu labeled "All Products" to select services needed. Next, click



Step11. Ordering Product

After searching for products needed, the next screen will show clickable, detailed information for products available.

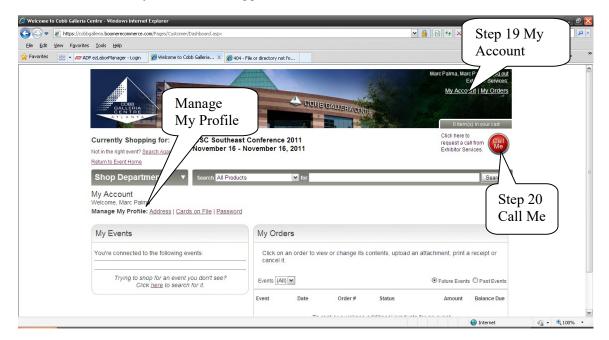


Step 12. Next, click Add to Cart or Add and Pick More.

- Step 13. Click "Secure Checkout".
- Step 14. Enter Booth Number (if unknown, leave blank). Click next.
- Step 15. Click box "I Accept Terms & Conditions" and next.
- Step 16. Enter payment method.
- Step 17. Enter payment information and Apply Payment.
- Step 18. Click "Next" until the end so an order will be created.

Step 19. Customer Dashboard

You can view your events and your products / services ordered on this page. You can also manage your addresses, cards on file and your password in the **Manage My Profile** area. Access this page by clicking **My Account** located in upper right hand corner of screen on any screen while logged in.



Step 20. Contact Us

If you have any questions or problems logging in, please contact us at

<u>services@cobbgalleria.com</u>, 770-989-5016 or by clicking on the upper right corner of the screen at any time.

Thank you, Cobb Galleria Centre